Data Sheet No. PD 10031C



Series PVU414

HEXFET® Power MOSFET Photovoltaic Relay Single Pole, Normally Open 0-400V, 140mA AC/DC

General Description

The PVU414 Series Photovoltaic Relay is a singlepole, normally open solid-state relay that can replace electromechanical relays in many applications. It utilizes International Rectifier's proprietary HEXFET® power MOSFET as the output switch, driven by an integrated circuit photovoltaic generator of novel construction. The output switch is controlled by radiation from a GaAlAs light emitting diode (LED) which is optically isolated from the photovoltaic generator.

The PVU414 is ideally suited for instrumentation, multiplexing, scanning and data acquisition applications. It offers high operating speed, low thermal offset (EMF) voltage, low and stable on-state resistance and high off-state resistance.

The PVU414 relay is packaged in a 6-pin, molded DIP package with either through-hole or surfacemount (gull-wing) terminals. It is available in standard plastic shipping tubes or on tape-and-reel. Please refer to Part Identification information.)

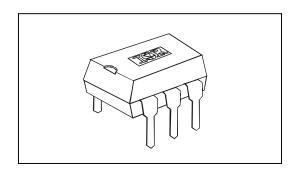
Applications

- Multiplexing
- Scanning
- Multichannel Sampling
- Data Acquisition
- Signal Level Switching
- Instrumentation and Measurement

Features

- **HEXFET Power MOSFET output**
- Bounce-free operation
- High operating speed
- High off-state resistance
- 0.2 µV thermal offset voltage
- 4,000 V_{RMS} I/O isolation Linear AC/DC operation
- Solid-State Reliability
- UL recognized and CSA certified
- **ESD Tolerance**:

4000V Human Body Model 500V Machine Model



Part Identification

PVU414 through-hole PVU414S surface-mount

PVU414S-T surface-mount, tape-and-reel

Series PVU414

International

TOR Rectifier

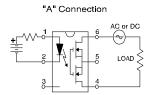
Electrical Specifications (-40°C \leq T_A \leq +85°C unless otherwise specified)

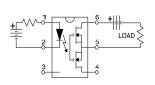
INPUT CHARACTERISTICS	Limits	Units
Minimum Control Current (see figure 1)	3.0	mA
Maximum Control Current for Off-State Resistance @T _A =+25°C	0.4	mA
Control Current Range (Caution: current limit input LED, see figure 6)	3.0 to 25	mA
Maximum Reverse Voltage	7.0	V

OUTPUT CHARACTERISTICS	Limits	Units
Operating Voltage Range	0 to ±400	V(DC or AC peak)
Maximum Load Current @T _A =+40°C, 5mA Control (See figure 1)		
A Connection	140	mA (AC or DC)
B Connection	150	mA (DC)
C Connection	210	mA (DC)
Maximum On-State Resistance @T _A =+25°C		
For 50mA pulsed load, 5mA Control (see figure 4)		
A Connection	27	Ω
B Connection	14	Ω
C Connection	7	Ω
Minimum Off-State Resistance @T _A =+25°C, ±320V (see figure 5)	10 ¹⁰	Ω
Maximum Turn-On Time @T _A =+25°C (see figure 7)	500	μs
For 50mA, 100 V _{DC} Load, 5mA Control		
Maximum Turn-Off Time @T _A =+25°C (see figure 7)	200	μs
For 50mA, 100 V _{DC} Load, 5m _A Control		
Maximum Thermal Offset Voltage @ 5mA Control	0.2	μV
Maximum Output Capacitance @ 50V _{DC} (see figure 2)	12	pF

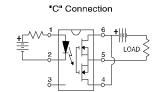
GENERAL CHARACTERISTICS		Limits	Units
Minimum Dielectric Strength, Input-Output		4000	V _{RMS}
Minimum Insulation Resistance, Input-Output @T _A =+25°C, 50%RH, 100V _{DC}		1012	Ω
Maximum Capacitance, Input-Output		1.0	pF
Maximum Pin Soldering Temperature (10 seconds maximum)		+260	°C
Ambient Temperature Range:	Operating	-40 to +85	°C
	Storage	-40 to +100	

Connection Diagrams





"B" Connection



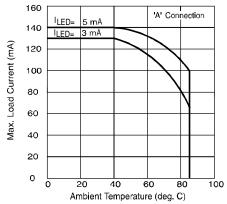


Figure 1. Current Derating Curves

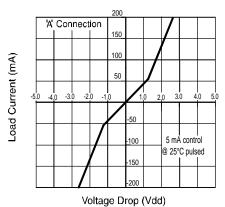


Figure 3. Linearity Characteristics

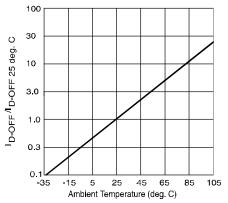


Figure 5. Typical Normalized Off-State Leakage

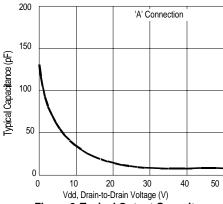


Figure 2. Typical Output Capacitance

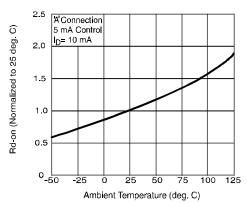


Figure 4. Typical Normalized On-Resistance

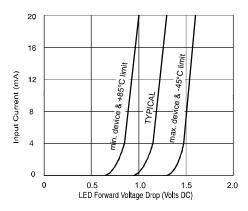


Figure 6. Input Characteristics (Current Controlled)

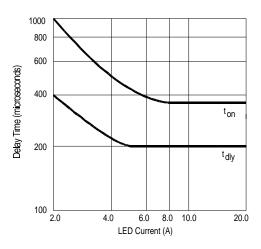


Figure 7. Typical Delay Times

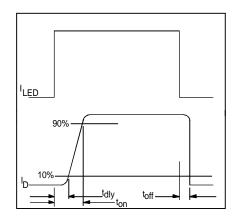
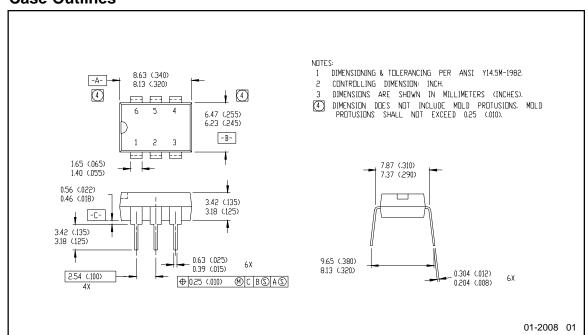
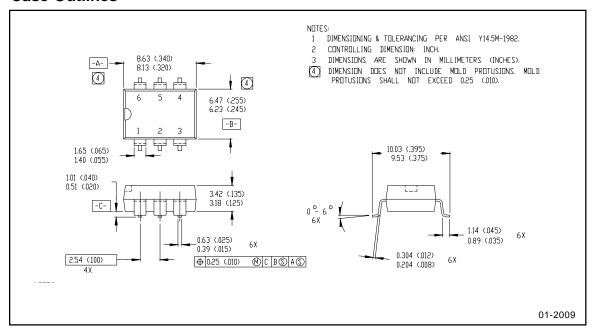


Figure 8. Delay Time Definitions

Case Outlines



Case Outlines



International TOR Rectifier

IR WORLD HEADQUARTERS: 233 Kansas St., El Segundo, California 90245 Tel: (310) 252-7105 IR EUROPEAN REGIONAL CENTRE: 439/445 Godstone Rd., Whyteleafe, Surrey CR3 0BL, United Kingdom Tel: ++ 44 (0) 20 8645 8000

IR JAPAN: K&H Bldg., 2F, 30-4 Nishi-Ikebukuro 3-Chome, Toshima-Ku, Tokyo, Japan 171-0021 Tel: 8133 983 0086 IR HONG KONG: Unit 308, #F, New East Ocean Centre, No. 9 Science Museum Road, Tsimshatsui East, Kowloon Hong Kong Tel: (852) 2803-7380

Data and specifications subject to change without notice. 8/5/2000